

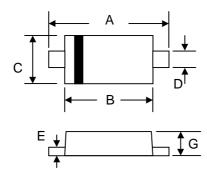
# SS1020FL - SS10100FL



# SURFACE MOUNT SCHOTTKY BARRIER DIODE

#### **Features**

- Low Turn-on Voltage
- Fast Switching
- PN Junction Guard Ring for Transient and ESD Protection
- Designed for Surface Mount Application
- Plastic Material UL Recognition Flammability Classification 94V-O



SOD-123FL					
Dim	Min	Max			
Α	3.50	3.70			
В	2.65	2.95			
С	1.65	1.95			
D	0.75	1.05			
E	0.20				
G	0.98	1.08			
Н	0.50	0.80			
All Dimensions in mm					

## **Mechanical Data**

• Case: SOD-123FL, Molded Plastic

 Terminals: Plated Leads Solderable per MIL-STD-202, Method 208

Polarity: Cathode Band

Weight: 0.017 grams (approx.)

Marking: SS1020FL G2 SS1030FL G3

SS1040FL G4 SS1060FL G6

SS10100FL G10

Lead Free: For RoHS / Lead Free Version, Add "-LF" Suffix to Part Number, See Page 4

## Maximum Ratings @T<sub>A</sub>=25°C unless otherwise specified

Characteristic	Symbol	SS1020FL	SS1030FL	SS1040FL	SS1060FL	SS10100FL	Unit
Peak Repetitive Reverse Voltage Working Peak Reverse Voltage DC Blocking Voltage	VRRM VRWM VR	20	30	40	60	100	٧
Forward Continuous Current (Note 1)	lF	1.0					Α
Non-Repetitive Peak Forward Surge Current 8.3ms Single half sine-wave superimposed on rated load (JEDEC Method)	IFSM	25					А
Power Dissipation (Note 1)	Pd	P <sub>d</sub> 450			mW		
Operating and Storage Temperature Range Tj, TSTG		-65 to +125				°C	

# Electrical Characteristics @T<sub>A</sub>=25°C unless otherwise specified

Characteristic		Symbol	SS1020FL	SS1030FL	SS1040FL	SS1060FL	SS10100FL	Unit
Forward Voltage Drop	@IF = 1.0A	VFM	0.45	0.55	0.55	0.70	0.85	٧
Peak Reverse Leakage Current @ VRRM		lкм	500					μΑ
Typical Junction Capacitance		Cj	50					pF

Note: 1. Valid provided that terminals are kept at ambient temperature.

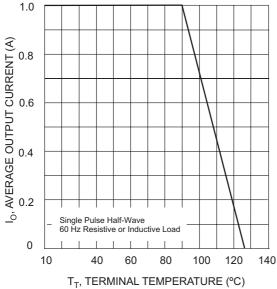
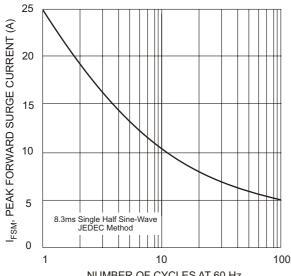
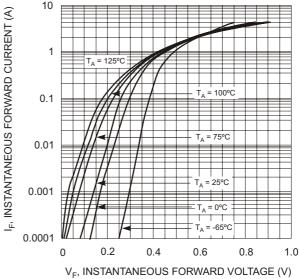


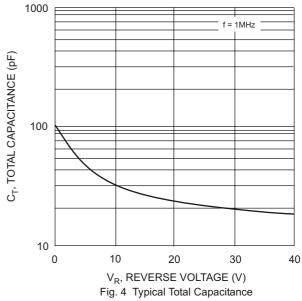
Fig. 1 Forward Current Derating Curve



NUMBER OF CYCLES AT 60 Hz Fig. 3 Maximum Non-Repetitive Peak Fwd Surge Current

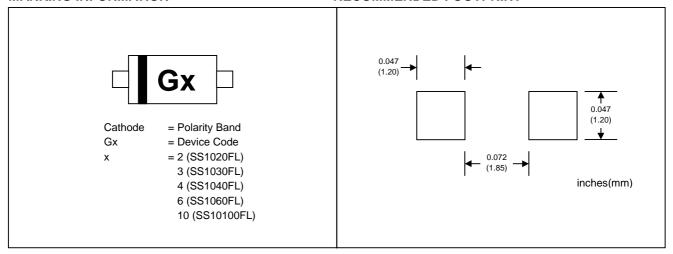


 ${
m V_F}, {
m INSTANTANEOUS} {
m Forward} {
m Voltage} {
m (V)}$  Fig. 2 Typical Forward Characteristics

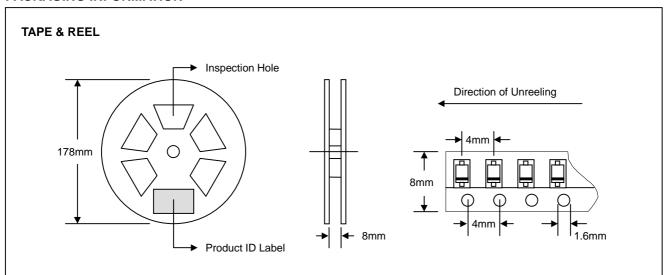


## **MARKING INFORMATION**

## **RECOMMENDED FOOTPRINT**



## **PACKAGING INFORMATION**



Reel Diameter (mm)	Quantity (PCS)	Inner Box Size L x W x H (mm)	Quantity (PCS)	Carton Size L x W x H (mm)	Quantity (PCS)	Approx. Gross Weight (KG)
178	3,000	187 x 187 x 65	15,000	390 x 240 x 420	150,000	10.0

Note: 1. Anti-static plastic reel, white, water clear or blue color. Inspection hole might be varied in different alignment.

2. Components are packed in accordance with EIA standard 481-1 and 481-2.

#### **ORDERING INFORMATION**

Product No.	Package Type	Shipping Quantity
SS1020FL-T1	SOD-123FL	3000/Tape & Reel
SS1030FL-T1	SOD-123FL	3000/Tape & Reel
SS1040FL-T1	SOD-123FL	3000/Tape & Reel
SS1060FL-T1	SOD-123FL	3000/Tape & Reel
SS10100FL-T1	SOD-123FL	3000/Tape & Reel

- 1.
- Shipping quantity given is for minimum packing quantity only. For minimum order quantity, please consult the Sales Department.

  To order RoHS / Lead Free version (with Lead Free finish), add "-LF" suffix to part number above. For example, SS1020FL-T1-LF. 2.

Won-Top Electronics Co., Ltd (WTE) has checked all information carefully and believes it to be correct and accurate. However, WTE cannot assume any responsibility for inaccuracies. Furthermore, this information does not give the purchaser of semiconductor devices any license under patent rights to manufacturer. WTE reserves the right to change any or all information herein without further notice.

**WARNING**: DO NOT USE IN LIFE SUPPORT EQUIPMENT. WTE power semiconductor products are not authorized for use as critical components in life support devices or systems without the express written approval.

Won-Top Electronics Co., Ltd.

No. 44 Yu Kang North 3rd Road, Chine Chen Dist., Kaohsiung, Taiwan

**Phone:** 886-7-822-5408 or 886-7-822-5410

Fax: 886-7-822-5417 Email: sales@wontop.com Internet: http://www.wontop.com

We power your everyday.